

Massachusetts Water Resources Authority

Update on Lead and Copper Rule Changes and Sampling Results

Water Supply Citizens Advisory Committee

Stephen Estes-Smargiassi
Director of Planning and Sustainability
February 13, 2024



LCR Improvements -- It's Been a Long and Torturous Road

- These Revisions Have Been Under Development since 2004
- National Drinking Water Advisory Council Recommendations -December 2015
- Draft LCR Revisions October 2019; Final LCRR January 2021; Final

Final - December 2021

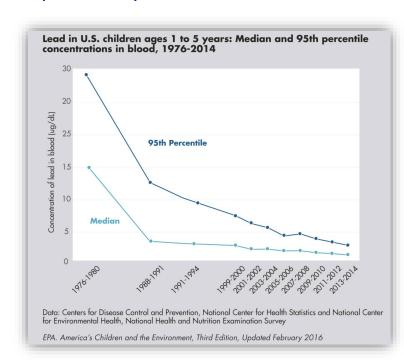
Compliance with LCRR – October 16, 2024

- LCR <u>Improvements</u> December 2023
- Expected Final LCRI October 2024



Public Water Suppliers – Protecting Public Health

- Managing the Risk of Lead in Water is a Shared Responsibility
 - Public Water Suppliers
 - Our Customers
 - Public Health Officials and Health Providers
- Our Goal is public health protection
 - Lead in children's blood is down 90 percent
 - Lead Levels at home taps down dramatically
 - But still more to be done
- Long Term Goals:
 - Reduce lead corrosion
 - Remove lead from contact with our water





Major Changes

- Remove all lead service lines (including GRR) in 10 Years
- Lowers Action Level to 10 ppb (from 15); Eliminates Trigger Level
- Use higher of 1st and 5th Liter sample for 90th (LSL sites)
- Must document any legal barriers to replacing LSL
- Connectors added to Inventory Requirements
- Additional requirements for systems frequently over AL
- Many more outreach activities
- Incentives to replace LSL in 5 years can defer changes to corrosion control



Complicated Compliance Schedule

- "For the LCRI, EPA is proposing a compliance date of three years after promulgation of a final rule and is proposing that systems continue to comply with the LCR until that date, with the exception of the
 - LCRR initial LSL inventory,
 - notification of service line material, associated reporting requirements, and
 - the requirement for Tier 1 public notification for a lead action level exceedance..."
- Other aspects of LCRR deferred until LCRI compliance date



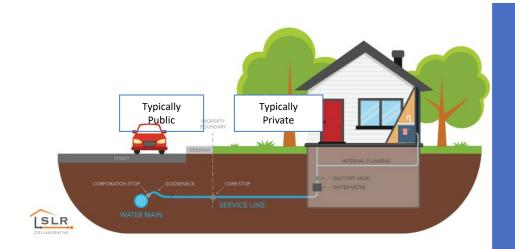
The revised LCR Requires Initial Inventories by October 16, 2024





LCRR Service Line Inventory

Must identify both Public side and Private side pipe material.



If a Galvanized service line is or <u>ever was downstream</u> of a Lead or Unknown = Galvanized Requiring Replacement.

Four (4) Classifications:

- ✓ Lead Service
- Galvanized Requiring Replacement (GRR)
- ✓ Lead Status Unknown (assumed lead until status determined)
- ✓ Non-Lead Service Line



Changes to LSL Replacement Plan – Now due October 2027

- Identify legal or tariff barriers to doing full replacement of LSL
- More emphasis on priority setting, especially for Environmental Justice areas
- Does not require funding private side, but strongly encourages
- Additional outreach activities
 - At least 4 attempts, with two methods
- Partial replacements prohibited
 - except for emergency repair or infrastructure projects
- Plan must be publicly available, on-line for over 50,000



Outreach and Education Requirements

- Maintains annual notice to all LSL, GRR and unknowns this year
- Revises required health language in all communication
 - "No safe level of lead in water"
- Provide results for <u>all samples</u> w/i 3 calendar days
- Focus on non-English speakers
- Adds inventory related work to disturbances requiring notice
- Additional outreach required if behind schedule on LSL replacement rate
- Changes to CCR mention inventory, replacement plan & school sampling



Monitoring Requirements – After October 2027

- If have LSL, GRR or unknowns,
 - start at twice—annual, standard number of samples
 - Reduced to annual if two rounds under AL, standard number
- Reduce to triennial monitoring if under the PQL of 5 ppb
- Continues requirement if have LSL, sample there
- For LSL sites, sample for lead in 1st and 5th liter, use higher for 90th
- "Find and Fix" renamed "Distribution System and Site Assessment"
- More systems will be required to sample for Water Quality Parameters – now includes systems over 10,000



School and Child Care Facility Sampling — Now Begins After 2027

- Retains LCRR requirements
- Extends waiver for legacy sampling 1/1/21 to LCRI compliance date
- Must include discussion of sampling program in CCR
- Begins at LCRI compliance date



New Requirements for Systems that Exceed the Action Level

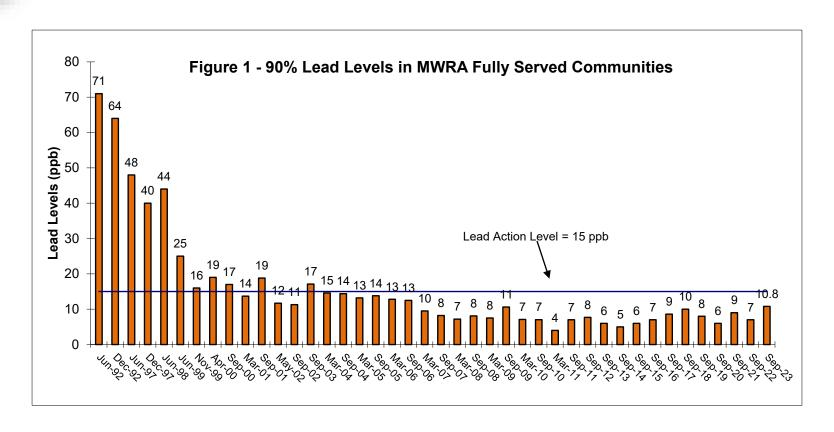
- Retains the 24-hour Public Notice
- Public Education after <u>each</u> Action Level Exceedance
- Public Education provided to every <u>service connection</u>, not customer
- Install or re-optimize corrosion control treatment
 - Provision to defer if replace 100% of LSL in 5 years at 20% per year
- If over Action Level 3 times in 5 years,
 - Additional outreach
 - Offer filters to <u>everyone</u>

Flexibility

- Incentive to do LSL replacement faster
 - Can defer installing or re-optimizing corrosion control if replace 100% of LSL and GRR, and resolve unknowns in 5 years, 20% per year after ALE
- Small system flexibility revised option to CCT
 - Only for CWS under 3,300 population and NTNC
 - Install and maintain certified filters, or
 - Replace all lead-bearing premise plumbing

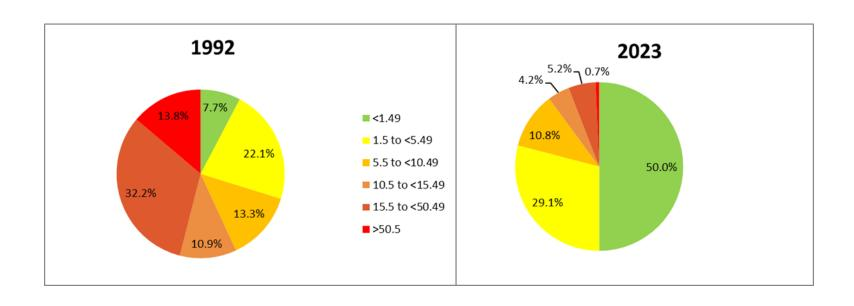


System – wide results

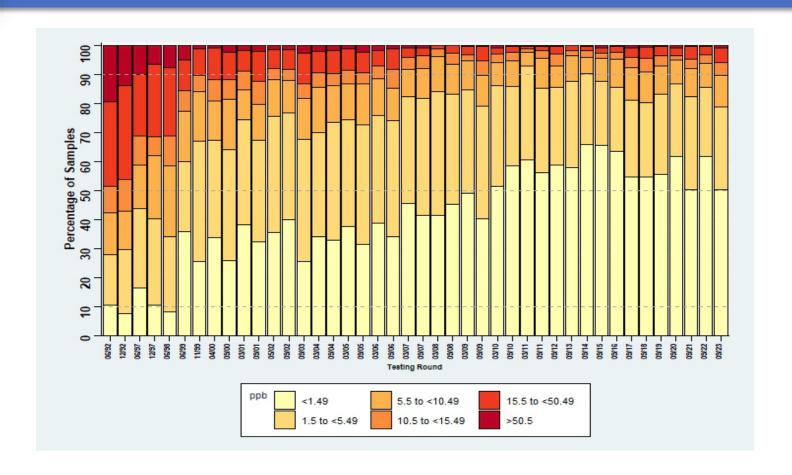




Significant Increase in Samples with Lowest Lead Levels (despite shift in sampling pool)









Sample Distribution – Recent Sampling Rounds

	2015	2016	2017	2018	2019	2020	2021	2022	2023
LTE one ppb	66 %	64 %	55 %	55 %	56 %	62 %	50%	54%	50%
LTE five ppb	87 %	85 %	80 %	79 %	80 %	86 %	82%	84%	79%
LTE ten ppb	95 %	95 %	92 %	90 %	93 %	95 %	92%	94%	90%
LTE fifteen ppb	98 %	98 %	96 %	94 %	96 %	96 %	95%	97%	94%
90 th percentile	6 ppb	7 ppb	9 ppb	10 ppb	8 ppb	6 ppb	8.6 ppb	7.3 ppb	10.8 ppb



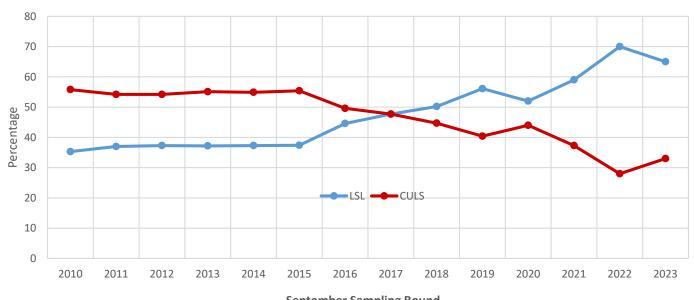
Distribution and Site Assessment OWQP Sampling

- 2021 Full Round 22 sites, all met OWQP limits
 - pH range = 9.3 9.7, average = 9.6
 - Alkalinity range = 40 42, average = 41 mg/l
- 2022 Spring "repeat round" 4 sites, all met OWQP limits
 - pH range = 9.6 9.8, average = 9.7
 - Alkalinity range = 41 42, average = 41.5 mg/l
- 2022 Full Round 18 sites, all met OWQP limits
 - pH range = 9.3 9.6, average = 9.5
 - Alkalinity range = 38 41, average = 40 mg/l
- 2023 Full Round 35 sites, all met OWQP limits
 - pH range = 9.2 9.6, average = 9.45
 - Alkalinity range = 41.2 43.9, average = 42.3 mg/l
- All regular OWQP sampling taken at same time as LCR samples met limits



Share of sample pool that is LSL has increased substantially

Percentage of Samples from Homes with Lead Service Lines

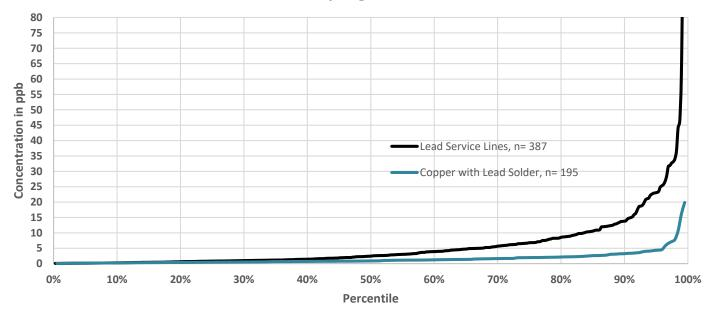


September Sampling Round



2023 Sampling Results – 10.8 ppb - 65% LSL

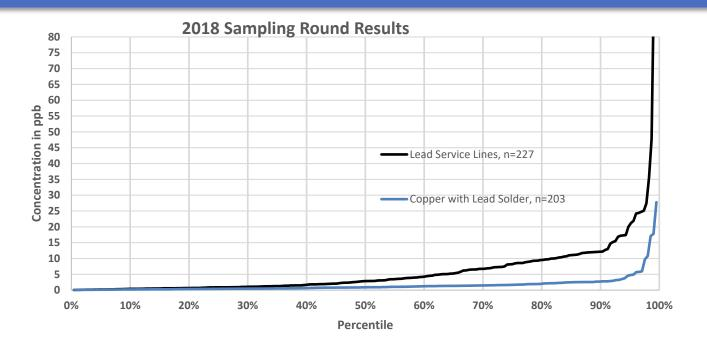
2023 Sampling Round Results



Туре	Median	75 th Percentile	90 th Percentile	95 th Percentile	% of Total
LSL	2	7	13	23	65
CULS	1	2	3	4	33



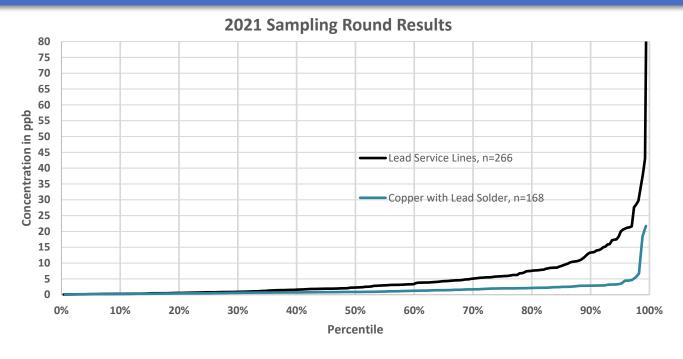
2018 Sampling Results – 9.7 ppb - 50% LSL



Туре	Median	75 th Percentile	90 th Percentile	95 th Percentile	% of Total
LSL	3	8	12	19	50%
CULS	1	2	3	4	45%



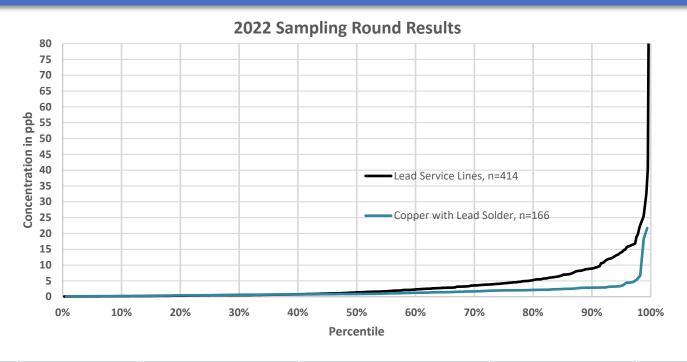
2021 Sampling Results – 8.6 ppb – 59% LSL



Туре	Median	75 th Percentile	90 th Percentile	95 th Percentile	% of Total
LSL	2	6	13	18	59%
CULS	1	2	3	3	38%



2022 Sampling Results – 7.3 ppb – 70% LSL



Туре	Median	75 th Percentile	90 th Percentile	95 th Percentile	% of Total
LSL	1	4	9	14	70%
CULS	1	1	2	4	28%



Almost all high samples are from sites with lead service lines

- In 2023 sampling round:
 - 35 of 595 samples were over the action level
 - 31 of the 35 were from sites with lead service lines

In 2022 sampling round:

- 18 of 595 samples were over the action level
- 17 of the 18 were from sites with lead service lines



Over past 10 years — vast majority of sites over the AL were LSL (91%)

Action Level = 15		Action Level = 10
1028	Unique sites sampled	1028
101	# over AL	161
92	# that were LSL	147
6	# that were lead solder	9

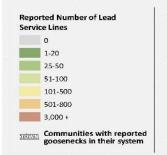


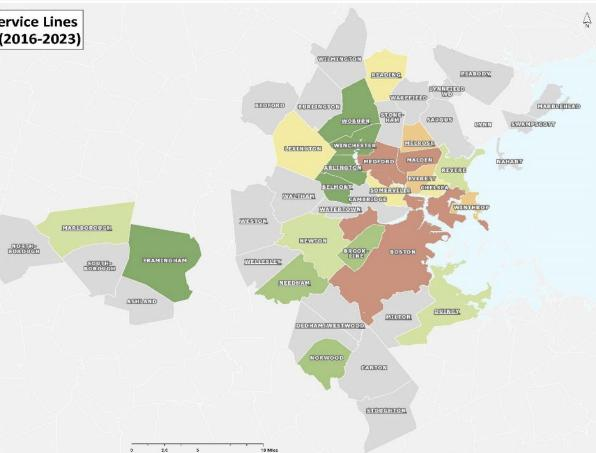
Current LSL Inventory

Reported Number of Lead Service Lines and Lead Loan Participation (2016-2023)

Community	Lead Loan Program Funds Distributed
TOTAL	\$41,301,894
Boston	\$3,464,919
Chelsea	\$1,800,000
Everet:	\$5,500,000
Lexington	\$3,880,000
Malden	8500,000
Marlborough	\$5,000,000
Melrose	\$1,035.000
Needham	\$1,000,000
Newton	\$4,000,000
Quincy	\$1,500,000
Reading	\$1,500,000
Revere	\$1,495,000
Somerville	\$2,455,000
Watertown	\$1,500,000
Weston	\$160,000
Winchester	\$2,800,000
Winthrop	\$3,711,975

Note: All MWRA water communities are eligible to participate in the Lead Loan Program (LLP), LLP funds can be used for inventories, load lines, galvanized lines and goosenecks removal.







MWRA Lead Loan Program

- \$100 Million for community projects
- 10 year interest-free loans
- Projects must replace ALL lead pipe within a service line - BOTH public and private portions
- If any portion of service is lead or brass, entire service is eligible for replacement
- Funding for Inventory is an eligible cost





MWRA Lead Loan Program – \$41.3 Million to 17 Communities

Through December 2023

_	Boston	\$3,464,919
_	Chelsea	\$1,800,000
_	Everett	\$5,500,000
_	Lexington	\$3,880,000
_	Malden	\$500,000
_	Marlborough	\$5,000,000
_	Melrose	\$1,035,000
_	Needham	\$1,000,000
_	Newton	\$4,000,000
_	Quincy	\$1,500,000
_	Reading	\$1,500,000
_	Revere	\$1,495,000
_	Somerville	\$2,455,000
_	Watertown	\$1,500,000
_	Weston	\$160,000
_	Winchester	\$2,800,000
_	Winthrop	\$3,711,975



6,334 LSL replaced (LLP and LWSAP); 1,265 in progress

Winthrop's of \$980,000 distribution planned for 2/9/24



90th Percentile Results Significantly Lower for Non LSL Sites

Year	2018	2019	2020	2021	2022	2023
90th Percentile Full system	10	8	6	9	7	11
90th Percentile Just LSL	12	11	8	13	9	14
90th Percentile Just Lead Solder	3	3	2	3	2	3

Red shows results over proposed new Action Level of 10 ppb

